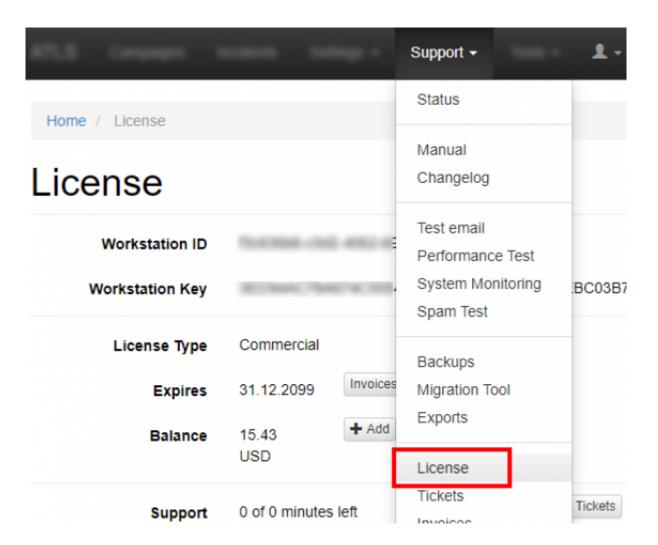
2024/04/20 02:03 1/4 License Keys

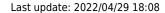
License Keys

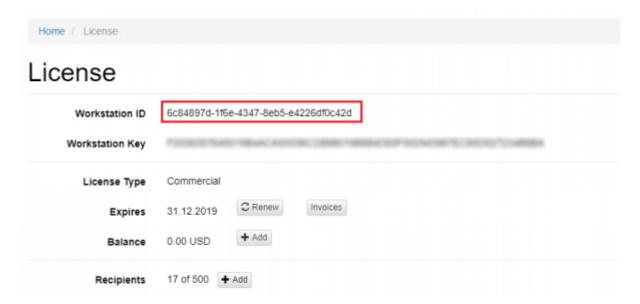
Every LUCY installation has a unique, randomized Workstation ID (after downloading LUCY, you will automatically receive a workstation ID in key as soon as you connect to the internet. If you decide to purchase LUCY a license key will be created on a central server that associates that workstation ID with the license key. LUCY just needs to connect one single time via HTTPS to our license server to be activated as a commercial version.

Where to find the workstation ID?

The workstation ID is located under support/license.



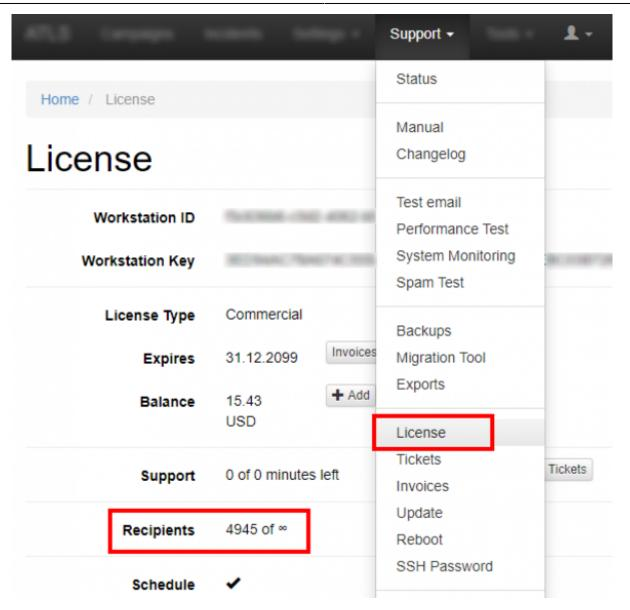




Where can I see how many messages are sent in LUCY?

Under support/license you can identify how many e-mail recipients you used in your current installation:

2024/04/20 02:03 3/4 License Keys



Migration of LUCY keys

As the license file is stored on a central server and associated with a unique workstation ID, we cannot simply migrate it to a new workstation ID. If you would like to delete the old installation and create a new one, please email us the new workstation ID, provide your up to date usage by sending us a screenshot of the old license page or tell us the number of recipients tested in previous campaigns. Due to privacy reasons, we do not keep track of your license usage. For previously purchased a user based license transfer, please provide your up to date usage by sending us a screenshot of the old license page or tell us the number of recipients tested in previous campaigns.

Purchase of LUCY

Lucy can be purchased through the web-based console under support/license or you can place an order. More details here.

Last update: 2022/04/29 18:08

From:

https://wiki.lucysecurity.com/ - LUCY

Permanent link:

https://wiki.lucysecurity.com/doku.php?id=how_to_activate_lucy

Last update: 2022/04/29 18:08

